
ALUMINIUM PLATE MPD38 TILT MECHANISM



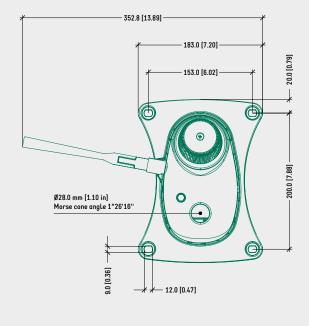
SPECIFICATIONS	
TYPE	Tilt mechanism
TILT ANGLES	16°
TILT LOCKING	1 position, by lever
FACTORY SEAT SETUP	1,5° backwards
HEIGHT ADJUSTMENT	By lever
COMFORT	Lower tension adjustment knob
SEAT CONNECTION	Aluminium plate 153 x 200 mm [6.02 x 7.87 in]
MORSE CONE DIAMETER	28,0 mm [1.10 in]
MECHANISM SURFACE FINISH	— Polished
	— Black painted
GAS LEVER FINISH	— Chrome
	— Black painted
LOWER KNOB & COVER FINISH	— Black
	— Basalt grey (RAL 7012)
ITEMS PER BOX	84
BOXES PER PALLET (MOQ)	4 boxes (336 items)
PALLET SIZE (LxWxH)	80 x 120 x 210 cm [31.5 x 47.2 x 82.7 in]

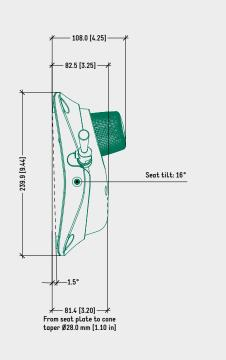
PRODUCT CODES

MPD38 ALUMINIUM PLATE	
POLISHED	1020191
BLACK PAINTED	1020190

ALUMINIUM PLATE MPD38 TILT MECHANISM

TECHNICAL DRAWING MPD38 ALUMINIUM PLATE





SURFACE COLOURS / FINISHES



POLISHED ALUMINIUM HOUSING, SEAT PLATE



CHROMED ZAMAK LEVER



BLACK PAINTED ALUMINIUM HOUSING, LEVER, SEAT PLATE



BASALT GREY (RAL 7012) PLASTIC LOWER KNOB, COVERS



BLACK PLASTIC LOWER KNOB, COVERS